


NovaPro UHD Jr

All-in-One Controller

V1.1.1 NS160100577



Specification

Change History

Version	Release Date	Description	
V1.1.1	2019-10-30	Increased the version number only.	
V1.1.0	2019-10-09	New features:	
		Added the third layer (PIP2).	
		 Added the description for optical fiber port and Ethernet port statuses displayed on home screen. 	
		Added the description for 3D function.	
		Changes:	
		HDMI supported HDCP 2.2.	
		Deletes:	
		Deleted the descriptions for Transition Effect and Effect Duration in Display Control.	
V1.0.1	2019-07-10	Added the description of HDMI LOOP supporting only 1 level of device cascading.	
V1.0.0	2019-06-06	First release	

Overview

The NovaPro UHD Jr is NovaStar's new all-in-one controller that features excellent video processing capabilities, sending card functions and LED screen configurations. The NovaPro UHD Jr provides a variety of video input connectors, supporting full HD 4K×2K@60Hz image processing and sending capabilities. Additionally, the NovaPro UHD Jr supports 8K×1K@60Hz ultra-high resolution settings.

With the help of smart control software V-Can from Novastar, the NovaPro UHD Jr can enable richer image mosaic effects and faster and easier operations.

The NovaPro UHD Jr can send the processed video to the LED screen via Neutrik Ethernet ports and optical fiber ports. Thanks to its powerful video processing capabilities and sending functions, the NovaPro UHD Jr is well suited for stage control systems, conference sites, activities, exhibition sites and other high-end rental applications as well as fine-pitch LED displays.

Features

A variety of inputs and outputs

Provides 1 \times DP 1.2, 4 \times DVI, 1 \times HDMI 2.0 with loop output and 2 \times 12G-SDI with loop output.

More output connectors, larger loading capacity

Provides 16 × Neutrik Ethernet output and 4 × optical fiber output, with loading capacity up to 10,400,000 pixels.

The maximum width is 16K and maximum height is 8K.

3D mode

Turning on 3D mode will halve the device output capacity.

3 layers

Supports one main layer and two PIPs, with layer priority adjustable.

DVI mosaic

An input source can be made up of at most 4 DVI input sources.

HDR output

Greatly enhances display image quality, providing more clear and vivid image.

Decimal frame rates

The supported frame rates are 23.98, 29.97 and 59.94.

Low-latency output

Realize 2 frame delay from sending card to receiving card when the device is used together

with NovaStar Armor series receiving cards (A8/A8s/A9s/A10s Plus).

- Customized BKG settings
 Supports pure color and image BKGs.
- Personalized image scaling
 Supports 3 kinds of image scaling modes: full screen, pixel to pixel, custom.
- Capture function
 Captures input source image which can be used as a BKG image.
- Image mosaic

Up to 4 NovaPro UHD Jr units can load a superlarge screen.

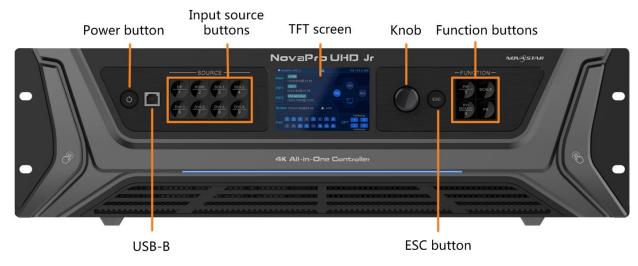
- V-Can (smart control software from NovaStar) supported
- 10 presets

At most 10 user presets can be created and saved as templates which can be used directly and conveniently.

EDID management supported
 Supports custom EDID and standard EDID.

Appearance

Front Panel



Button	Description		
Power button	Power on: Press the button to power on the device.		
	 Power off: Hold down the button to pop up a dialog box, then rotate the knob to select Yes and press the knob to power off the device. 		
USB-B	For PC connection for debugging		
Input source buttons	Input source switching buttons		
	Press the button to switch the input source for the main layer.		
	Button indicators are used to indicate the working status of the input source signal.		
	 White, always on: Input source is not used, and no input signal is accessed. 		
	 Blue, fast flashing: Input source is used, but no input signal is accessed. 		
	 Blue, slow flashing: Input source is not used, but input signal is accessed. 		
	 Blue, always on: Input source is used, and input signal is accessed. 		
TFT screen	Display the current device status and settings menu.		
Knob	On the home screen, press the knob to enter the operation menu screen.		
	• On the operation menu screen, rotate the knob to select a menu item, and press the knob to confirm the selection or enter the submenu.		
	When a menu item with parameters is selected, you can rotate the knob to adjust the parameters. Please note that after adjustment, you need to press the knob		

	again to confirm the adjustment.		
ESC button	Press the button to exit the current menu or cancel the operation.		
Function buttons	PIP: Enter the layer settings screen.		
	SCALE: Enable/Disable the scaling function of bottom layer.		
	 DVI MOSAIC: Switch to DVI mosaic input source. Press it to switch the input source of main layer. 		
	 FN: This is a custom function button. The function can be customized to Synchronization, Preset Settings, Freeze, Black Out, Quick Configuration, Test Pattern, Image Quality and Main Layer. It is Synchronization by default. 		

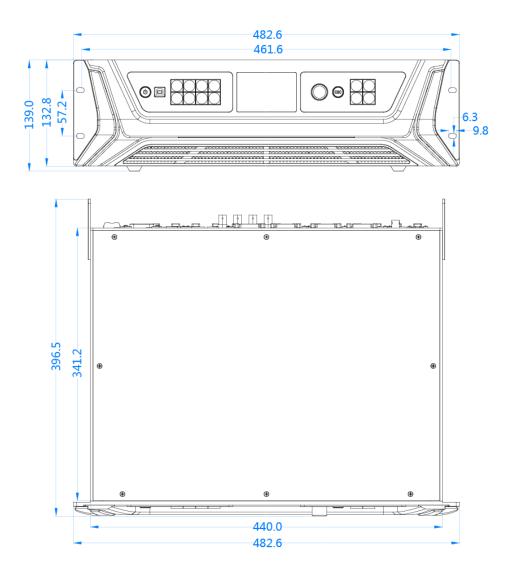
Rear Panel



Input			
Quantity	Description		
4	 Four DVIs are all single-link DVI connectors by default. 4 x DVI inputs Each DVI: Input resolution up to 1920x1200@60Hz, downward compatible 4 DVI input sources constitute 1 input source (DVI MOSAIC). Max. width: 2048. Max. height: 2048 In dual-link mode DVI 1 and DVI 3 are dual-link DVI connectors while DVI 2 and DVI 4 are unavailable. DVI 1/DVI 3: Input resolution up to 3840x1080@60Hz, downward compatible Max. width: 3840. Max. height: 3840 For supported standard resolutions. 		
1	 For supported standard resolutions. Input resolution up to 4096×2160@60Hz, downward compatible Standard resolutions unsupported Maximum resolution supported: Max. width: 8192. Max. height: 8192 Input resolution up to 3840×2160 @60Hz, downward compatible HDCP 1.3 compliant Standard resolutions supported. For supported standard resolutions, please see. Maximum resolution supported: 		
	2		

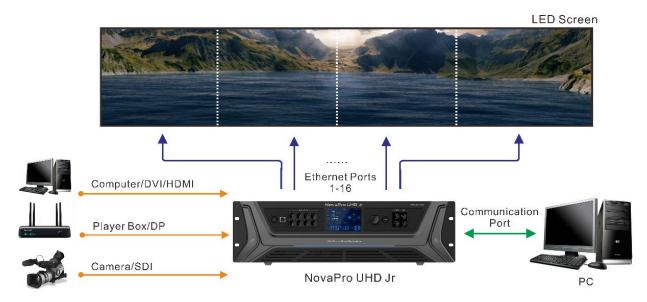
	1	T		
HDMI 2.0	1	• Input resolution up to 3840×2160 @60Hz, downward compatible		
		◆ HDCP 2.2		
		EDID management		
		 Standard resolutions supported. For supported standard resolutions, please see. 		
		Maximum resolution supported:		
		Max. width: 8192. Max. height: 8192		
Output				
Connector	Quantity	Description		
Ethernet port	16	16 × Neutrik Gigabit Ethernet output connectors, allowing for a loading capacity of up to 10,400,000 pixels		
		Maximum loading capacity:		
		Max. width: 16384, max. height: 8192		
		Maximum loading capacity of a single Ethernet port:		
		- 8-bit input source: 650,000 pixels		
		 10-bit/12-bit input source: 320,000 pixels 		
OPT 1–4	4	10G optical connectors		
		OPT 1 transmits data of Ethernet ports 1–8.		
		OPT 2 transmits data of Ethernet ports 9–16.		
		OPT 3 serves as the copy/hot backup for OPT 1.		
		OPT 4 serves as the copy/hot backup for OPT 2.		
HDMI 2.0 LOOP	1	HDMI loop output connector		
		Only 1 level of device cascading supported		
		• HDCP 2.2		
		EDID management		
12G-SDI LOOP	2	SDI loop output connectors		
MONITOR	1	HDMI connector for output monitoring		
		Resolution up to 1920×1080@60Hz		
Control				
Connector	Quantity	Description		
ETHERNET	1	Connect to the PC for communication, or connect to the Web for device control.		
USB (Type-B)	B (Type-B) 1 • Connect to the PC for device control.			
		Used as the input connector to connect a NovaPro UHD Jr unit for image mosaic		
USB (Type-A)	1	Used as the output connector to connect a NovaPro UHD Jr unit for image mosaic		
GENLOCK IN- LOOP	1	Connect to a synchronization signal to synchronize all the connected NovaPro UHD Jr units.		
RS232	1	Connect to the control device.		
i	1	1		

Dimensions



Unit: mm

Applications



Specifications

Electrical	Power connector	AC100V-240V 50/60Hz		
Specifications	Power consumption	70 W		
Working Environment	Temperature	0°C-45°C		
Environment	Humidity	0% RH–80% RH, non-condensing		
Storage	Temperature	-10°C-60°C		
Environment	Humidity	0% RH–95% RH, non-condensing		
Physical Specifications	Noise Level	46dB (A)		
Specifications	Dimensions	482.6mm×396.5mm×139.0mm		
	Net weight	6.3 kg		
	Total weight	13 kg		
Packing Information	Packing box	590.0 mm × 270.0 mm × 510.0 mm		
	Carrying case	585.0 mm × 265.0 mm × 490.0 mm		
	Accessory Box	402.0 mm × 347.0 mm × 65.0 mm		
	Accessories	1 × Power cable (EU)		
		1 x Power cable (US)		
		1 × Power cable (UK)		
		1 x Cat5e cable		
		1 x USB cable		
		1 x DVI cable		
		1 x HDMI cable		
		1 x DP cable		
		1 x Quick Start Guide		
		1 × Packing List		
		1 x Customer Letter		
		4 x Silicone dust plugs		
Certifications	EMC, RoHS, LVD, FCC and CB			

Video Source Features

Input Connector	Color Depth		Max. Input Resolution
HDMI 2.0	8 bit	RGB4:4:4	3840×2160@60Hz
DP 1.2		YCbCr4:4:4	3840×2160@60Hz
		YCbCr4:2:2	3840×2160@60Hz
		YCbCr4:2:0	Unsupported

	10 bit	RGB4:4:4	3840×1080@60Hz
		YCbCr4:4:4	3840×1080@60Hz
		YCbCr4:2:2	3840×2160@60Hz
		YCbCr4:2:0	Unsupported
	12 bit	RGB4:4:4	3840×1080@60Hz
		YCbCr4:4:4	3840×1080@60Hz
		YCbCr4:2:2	3840×2160@60Hz
		YCbCr4:2:0	Unsupported
S-DVI	8 bit	RGB4:4:4	1920×1080@60Hz
D-DVI	8 bit	RGB4:4:4	3840×1080@60Hz
SDI	Max. input resolution: 4096×2160@60Hz Input resolution and bit depth settings unsupported		

Copyright © 2019 Xi'an NovaStar Tech Co., Ltd. All Rights Reserved.

No part of this document may be copied, reproduced, extracted or transmitted in any form or by any means without the prior written consent of Xi'an NovaStar Tech Co., Ltd.

Trademark

NOVA STAR is a trademark of NovaStar Tech Co., Ltd.

Statement

You are welcome to use the product of Xi'an NovaStar Tech Co., Ltd. (hereinafter referred to as NovaStar). This document is intended to help you understand and use the product. For accuracy and reliability, NovaStar may make improvements and/or changes to this document at any time and without notice. If you experience any problems in use or have any suggestions, please contact us via contact info given in document. We will do our best to solve any issues, as well as evaluate and implement any suggestions.

Official website www.novastar.tech

Technical support support@novastar.tech